



# *Quercus muehlenbergii* Chinkapin Oak<sup>1</sup>

Edward F. Gilman and Dennis G. Watson<sup>2</sup>

### INTRODUCTION

Chinkapin Oak is seen at 70 to 90 feet in height when found in the wild but is more often seen at 40 to 50 feet in height with an equal or greater spread when grown in cultivation (Fig. 1). It grows at a moderate rate when young but slows considerably with age, eventually developing into a broad, rounded canopy with strong branches. Young trees often exhibit a straight central leader with numerous branches originating at the same node. The yellow/green, deciduous, lobed leaves turn shades of red, yellow, orange and brown before dropping in fall. Veins are distinctly prominent on the undersides of the coarsetextured leaves. The acorns which are produced are edible.

## **GENERAL INFORMATION**

Scientific name: *Quercus muehlenbergii* Pronunciation: KWERK-us mew-len-BER-jee-eye Common name(s): Chinkapin Oak, Chestnut Oak Family: *Fagaceae* 

**USDA hardiness zones:** 3 through 9A (Fig. 2) **Origin:** native to North America

**Uses:** large parking lot islands (> 200 square feet in size); wide tree lawns (>6 feet wide); recommended for buffer strips around parking lots or for median strip plantings in the highway; reclamation plant; shade tree; residential street tree; no proven urban tolerance **Availability:** somewhat available, may have to go out of the region to find the tree




Figure 1. Middle-aged Chinkapin Oak.

# DESCRIPTION

Height: 40 to 60 feet Spread: 50 to 60 feet Crown uniformity: irregular outline or silhouette Crown shape: round; spreading Crown density: moderate Growth rate: fast Texture: medium

<sup>1.</sup> This document is adapted from Fact Sheet ST-552, a series of the Environmental Horticulture Department, Florida Cooperative Extension Service, Institute of Food and Agricultural Sciences, University of Florida. Publication date: October 1994.

<sup>2.</sup> Edward F. Gilman, associate professor, Environmental Horticulture Department; Dennis G. Watson, associate professor, Agricultural Engineering Department, Cooperative Extension Service, Institute of Food and Agricultural Sciences, University of Florida, Gainesville FL 32611.

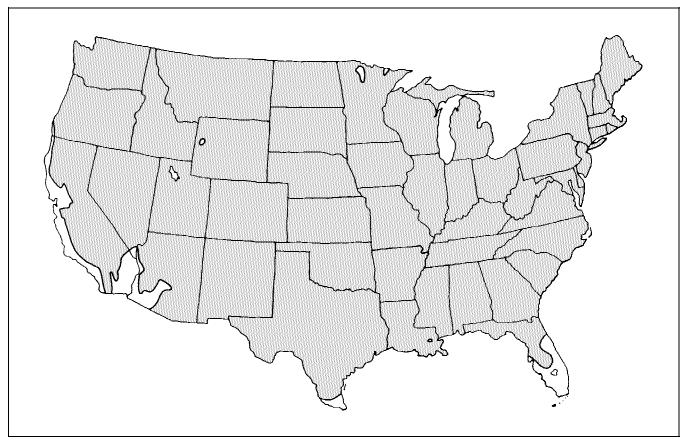


Figure 2. Shaded area represents potential planting range.

## Foliage

Leaf arrangement: alternate (Fig. 3) Leaf type: simple Leaf margin: dentate; undulate Leaf shape: elliptic (oval); lanceolate; oblong; obovate Leaf venation: pinnate Leaf type and persistence: deciduous Leaf blade length: 4 to 8 inches Leaf color: green Fall color: yellow Fall characteristic: showy

## Flower

Flower color: brown Flower characteristics: inconspicuous and not showy; spring flowering

# Fruit

Fruit shape: oval; round Fruit length: .5 to 1 inch Fruit covering: dry or hard Fruit color: brown **Fruit characteristics:** attracts squirrels and other mammals; inconspicuous and not showy; fruit, twigs, or foliage cause significant litter

# **Trunk and Branches**

Trunk/bark/branches: droop as the tree grows, and will require pruning for vehicular or pedestrian clearance beneath the canopy; not particularly showy; should be grown with a single leader; no thorns Pruning requirement: needs little pruning to develop a strong structure Breakage: resistant Current year twig color: brown Current year twig thickness: medium; thin

## Culture

Light requirement: tree grows in full sun Soil tolerances: clay; loam; sand; acidic; occasionally wet; alkaline; well-drained Drought tolerance: high Aerosol salt tolerance: moderate Soil salt tolerance: poor

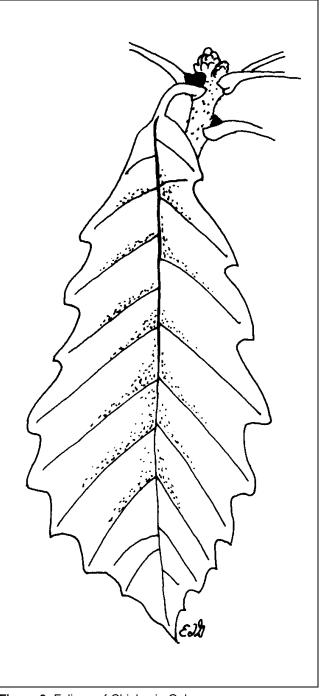


Figure 3. Foliage of Chinkapin Oak.

#### Other

Roots: surface roots are usually not a problem Winter interest: no special winter interest Outstanding tree: not particularly outstanding Invasive potential: little, if any, potential at this time Verticillium wilt susceptibility: not known to be susceptible

**Pest resistance:** long-term health usually not affected by pests

### USE AND MANAGEMENT

Small specimens are often grown with an upright, oval habit. Older trees develop a more open, rounded form. This oak should be grown with a single trunk and widely-spaced branches to mimic its growth habit in the wild. The first permanent branch can be located three to five feet from the ground if the tree will be planted in an open lawn area and allowed to develop a wide crown. For those planted as street trees or in areas requiring clearance for vehicles or pedestrians, the first permanent branch should be higher on the trunk.

Chinkapin Oak should be grown in full sun on well-drained soil. It reaches its greatest size on loose, bottomland soils and is well adapted to alkaline soils. This is an adaptable oak which has been planted often in the central part of the country were soils are often clayey and alkaline. It will grow quite nicely in other areas of the country as well.

Propagation is by seed but plants have been considered difficult to transplant. There are a number of root-promoting techniques developed for nursery production which should improve the branching of the root system, and this should improve the transplantability of this oak.

#### Pests and Diseases

No pests or diseases of major concern.